Medtronic

The DiamondTemp™ ablation system with RealTemp™

Real-time, temperature-controlled ablation



The next era of RF ablation


DiamondTemp[™] ablation catheter
The only low-flow, open-irrigated, real-time temperature-controlled RF catheter that creates safe and effective cardiac lesions¹ via quick conduction of thermal energy enabled by industrial diamonds.²

RealTemp[™] technology includes²:

- Real-time tissue surface temperature measurement and power modulation based on tissue temperature
- Diamond-enabled rapid catheter tip cooling
- High-resolution electrograms for precise location guidance



A differentiated design with RealTemp™ technology



Diamond cooling Enables efficient, safe heat transfer and accurate measurement of biophysical parameters.²

An exclusive diamond shunt network enables rapid catheter tip cooling and a low-flow irrigation rate of 8 ml/min.²

- Catheter is composed of chemical vapor deposition (CVD) diamonds and platinum-iridium components.²
- Heat transfer is 200-400 times faster with CVD diamonds. 3,4
- Minimal heat is retained at the catheter tip and lower irrigation flow rate is required.
- Demonstrated 57.7% reduction in saline infusion compared to CF-RF.1

Real-time temperature sensing Provides real-time temperature feedback and modulates power accordingly.

Temperature provides direct feedback on lesion creation. Irreversible tissue damage is created at temperatures > 50 °C.⁵

- The DiamondTemp ablation system runs in temperature control mode.
- RealTemp drives six thermocouple readings by the generator 50 times per second and automatically adjusts the power to the ablation set temperature.

Safe, effective, and efficient

DIAMOND-AF (DAF) clinical trial¹

Comparing the DiamondTemp ablation system versus a contact force-sensing ablation system (CF-RF).

Background

Tissue temperature is a well-established biophysical parameter of irreversible tissue damage. Irrigated RF was introduced to mitigate the risk of char and thrombus formation; however, thermal acuity is disrupted.

To address these limitations, the DiamondTemp ablation (DTA) system was designed to accurately measure tip-tissue temperature during energy delivery.

Study design

The DAF trial was an FDA-regulated, prospective, multicenter, noninferiority, randomized, controlled trial which compared the safety and effectiveness of the DTA system and a CF-RF ablation system (TactiCath[™]) (control).

482 paroxysmal AF patients were randomized (239 DTA system and 243 control) for PVI at 23 sites in the United States, Europe, and Canada. Patients were followed for 12 months.

Study population

Key inclusion criteria:

- Symptomatic paroxysmal AF
- At least two self-terminating AF episodes reported in last six months
- At least one ECG-documented episode in last 12 months
- Prior Class I-IV AAD failure
- ≥ 18 years of age



Key exclusion criteria:

- Prior cardiac interventions
- Neurological events within six months
- Class III/IV or uncontrolled heart failure
- Left ventricular ejection fraction < 35%
- Left atrial diameter > 5.5 cm

Primary safety and efficacy endpoint achieved

Results from the DAF trial demonstrated that the DTA system is a safe, effective, and efficient treatment for paroxysmal AF.

Primary effectiveness endpoint: Freedom from recurrence of atrial arrhythmias (AF/AFL/AT)

Primary endpoints

Effectiveness:

Index procedure

: Effectiveness failure criteria

• Use of a non-study device

• Inability to isolate all PVs

• > 1 repeat ablation

The primary effectiveness endpoint was freedom from recurrence of an atrial arrhythmia (AF, AFL, AT) during the effectiveness period. This was a composite endpoint of seven failure criteria.

90-day blanking

Safety:

The primary safety endpoint is defined as freedom from a composite of serious adverse events (SAE) occurring within 30 days and clinically symptomatic pulmonary vein stenosis through six months post-index ablation procedure.

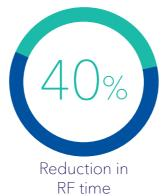
12-month foll

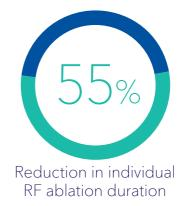
Primary safety endpoint met

Safety event rate compared with 6.6% with contact

Primary effectiveness endpoint met

Compared with 75.7% with contact force sensina RF.







Metric	DTA group	Control group	% reduction with DTA
Total RF time	17.9 ± 8.1 min	29.8 ± 14 min	39.9%
Individual RF ablation duration	14.7 ± 5.3 s	32.6 ± -25.3 s	54.9%
Saline infusion volume	332.2 ± 120.8 ml	785.5 ± -351.5 ml	57.7%

The DTA system met safety and efficacy endpoints, while also demonstrating procedural efficiencies versus CF-RF.

• Repeat procedure

• DCCV

Effectiveness period

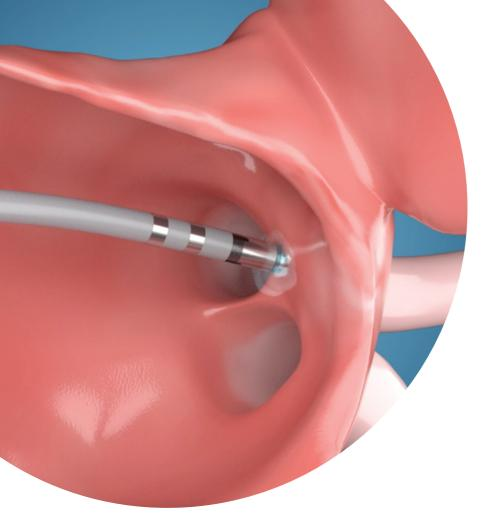
Effectiveness failure criteria

• Documented ≥ 30 sec of AF/AFL/AT

• New or modification to pre-existing Class I-IV

Individual RF ablation duration	14.7 ± 5.3 s	32.6 ± -25.3 s	54.9%
Saline infusion volume	332.2 ± 120.8 ml	785.5 ± -351.5 ml	57.7%

DTA demonstrated favorable off-drugs effectiveness compared to CF-RF (59.4% and 49.4%, p-value < 0.05).



Biophysical feedback during ablation

The level of tissue contact is reflected by the catheter temperature reading. The RFG will adjust power based on the catheter temperature (and therefore, tissue contact) to deliver therapeutic lesions.

Catheter contact with the DiamondTemp ablation system

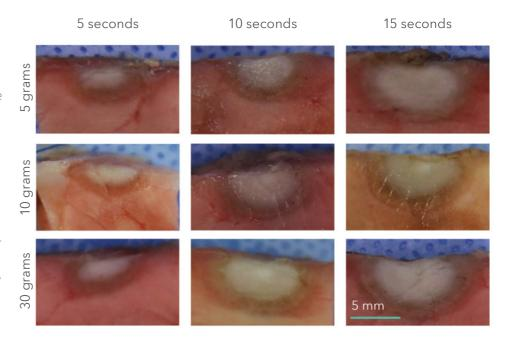
DTA adjusts power

To maintain target therapeutic temperature⁶

In vivo lesions were delivered with varying contact force and ablation duration. Preclinical studies indicate that contact force does not have a significant impact on lesion depth or volume.

Results:

- Increasing the applied catheter force did not have a significant impact on lesion depth or volume.
- Temperature-controlled power modulation removes the influence of applied contact force on lesion formation.





Electrogram (EGM) attenuation

75% to 80% reduction in the split-tip EGM amplitude occurred, followed by ablation for an additional three to five seconds.⁷



Surface temperature

Temperature provides direct feedback of lesion creation. Irreversible tissue damage is created at temperatures $> 50 \, ^{\circ}\text{C.}^{5}$

The best predictor of lesion size is achieved through tissue temperature; the ablation lesion closely corresponds to the zone of sufficiently heated tissue.⁸



Impedance drop of 5-10 Ω

Impedance changes reflect changes in tissue characteristics: Impedance drop can offer an independent means of assessing the true outcome of interest – tissue heating. Significant tissue heating is associated with a predictable fall in impedance.⁹



The DiamondTemp ablation system

DiamondTemp[™] ablation catheter

The DTA is a sterile, single-use, externally irrigated catheter. The DTA catheter:

- Has an 8.0 Fr shaft and saline-irrigated, 4.1 mm tip
- Features a tip segment consisting of a dual composite tip electrode, two ring electrodes, six irrigation ports, and a network of industrial diamonds
- Includes customized offerings:
- Small curve (45 mm) and large curve (63 mm) configurations
- Unidirectional and bidirectional models



DiamondTemp[™] generator connection box E

The Medtronic DiamondTemp generator connection box E is a signal filtration device used to connect the DiamondTemp ablation catheter and DiamondTemp RF generator to the Abbott EnSite Velocity™ or EnSite Precision™ cardiac mapping and navigation systems. The box transmits intracardiac signals from the catheter electrodes to a compatible 3-D mapping and navigation system without any signal distortion or interference by the generator.



DiamondTemp[™] generator

The DTA generator operates in temperature control mode and desired catheter tip-to-tissue temperature is selected by the user. Thermocouples in the catheter tip provide temperature feedback and the generator automatically adjusts the power output to maintain the desired tip-to-tissue temperature.



DiamondTemp™ irrigation pump

The DiamondTemp irrigation pump delivers saline to the DiamondTemp ablation catheter when used in conjunction with the DiamondTemp tubing. The irrigation pump has a touch screen display and flow control button that controls a two-flow-rate feature for easy selection of the appropriate irrigation flow rate. The irrigation pump communicates with the DiamondTemp generator and may be operated either under control of the generator or independently. The irrigation pump is intended for use only with the DiamondTemp tubing set.



DiamondTemp™ catheter-to-RFG cable

The DiamondTemp catheter-to-RF generator cable provides the connection between the DiamondTemp generator and DiamondTemp catheter. The cable distal end has a 19-pin connector that connects to the DiamondTemp catheter. The cable proximal end has a 26-pin connector that connects with the RF generator.



DiamondTemp™ GenConnect cable

The GenConnect cable is used to connect the DiamondTemp catheter to the RF generator when a GenConnect device is used. The GenConnect cable distal end has a 26-pin female connector that connects to the catheter cable and a proximal end with a 26-pin male connector that connects with the generator.



DiamondTemp™ irrigation tubing

The DiamondTemp irrigation tubing set is designed for use with the DiamondTemp ablation system. The tubing is an accessory to the DiamondTemp irrigation pump and is supplied separately. The tubing delivers saline (0.9%) Heparin 1 IU/mL to the catheter when used with the irrigation pump. The delivery action is based on a peristaltic mechanism employing rollers and mechanical fingers that push fluid through the tubing. The tubing is provided sterile and is for single use only.



DiamondTemp™ EGM cable

The DiamondTemp EGM cable connects the RF generator to a hospital's compatible EP recording system. This feature is used with the DiamondTemp ablation catheters. The DiamondTemp EGM cable is supplied separately for use with the DiamondTemp RF generator. The EGM cable should be used only with the DiamondTemp ablation system. (The EGM cable can also be used to connect the DiamondTemp Generator Connection Box E to the EnSite™ Amplifier.)



References

1 Kautzner J, Albenque JP, Natale A, et al. A Novel Temperature-Controlled Radiofrequency Catheter Ablation System Used to Treat Patients With Paroxysmal Atrial Fibrillation. JACC Clin Electrophysiol. March 2021;7(3):352-363.

Avila C, DiamondTemp Catheter Design. Metronic data on file, January 2021.

Brown A, Marco SM. Introduction to Heat Transfer. New York: McGraw-Hill Book Co.; 1958.

Eckert ERG, et al. Heat and Mass Transfer. In: Hollman JP. Heat Transfer: 9th Edition. New York: McGraw-Hill; 2002.

- ⁵ Nath S, DiMarco JP, Haines DE. Basic aspects of radiofrequency catheter ablation. J Cardiovasc Electrophysiol. October 1994;5(10):863-76.

⁶ Verma, et al. AF Symposium 2021 Abstract: AFS2021-0.

⁷ Iwasawa J, Koruth JS, Petru J, et al. Temperature-Controlled Radiofrequency Ablation for Pulmonary Vein Isolation in Patients With Atrial Fibrillation. J Am Coll Cardiol. August 1, 2017;70(5):542-553.

8 Nakagawa H, Yamanashi WS, Pitha JV, et al. Comparison of in vivo tissue temperature profile and lesion geometry for radiofrequency ablation with a saline-irrigated electrode versus temperature control in a canine thigh muscle preparation. *Circulation*. April 15, 1995;91(8):2264-73.

Strickberger SA, Ravi S, Daoud E, Niebauer M, Man KC, Morady F. Relation between impedance and temperature during radiofrequency ablation of accessory pathways. *Am Heart J*. November 1995;130(5):1026-30.

Brief Statement

See the device manual for information regarding the instructions for use, indications, contraindications, warnings, precautions, and potential adverse events. For further information, contact your local Medtronic representative and/or consult the Medtronic website at www.medtronic.eu.

For applicable products, consult instructions for use on manuals.medtronic.com. Manuals can be viewed using a current version of any major internet browser. For best results, use Adobe Acrobat® Reader with the browser.

Medtronic

Medtronic International Trading Sàrl. Route du Molliau 31 Case postale CH-1131 Tolochenaz www.medtronic.eu Tel: +41 (0)21 802 70 00 Fax: +41 (0)21 802 79 00

United Kingdom/Ireland

Medtronic Limited Building 9 Croxley Park Hatters Lane Watford Herts WD18 8WW www.medtronic.co.uk Tel: +44 (0)1923 212213 Fax: +44 (0)1923 241004

UC202113211bEE @ Medtronic 2022 All rights reserved